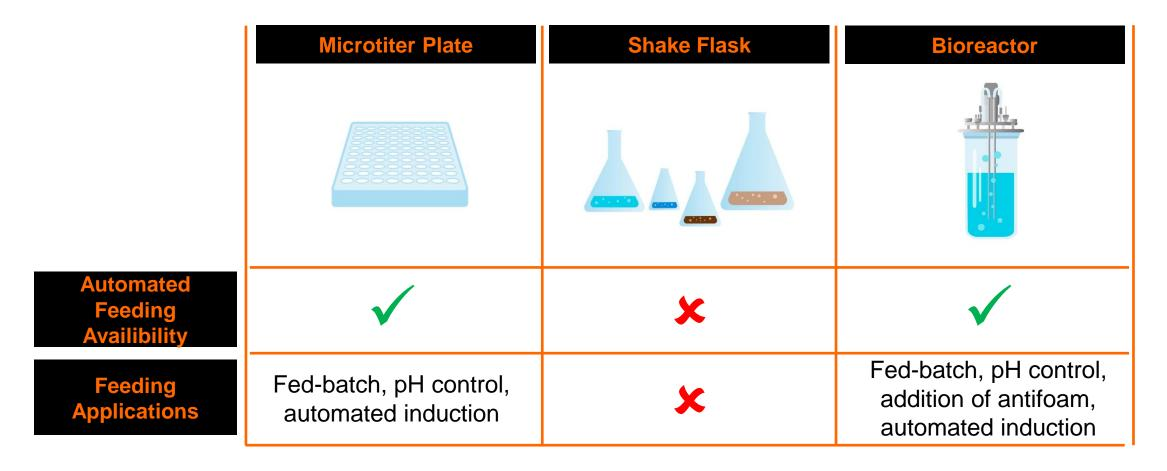


Liquid Injection System (LIS)

AUTOMATED FEEDING IN SHAKE FLASKS

Before, automated feeding experiments could not be performed in shake flasks, limiting their use for bioprocess development.

Problem: Lack of Feeding Technologies for Shake Flask Cultures





LIS is the first technology allowing for automated feeding of liquids into shake flask cultures.

Liquid Injection System (LIS)





The LIS Drive and the LIS Cartridge are the two key components that allow for feeding of liquids into shake flasks.

Components of the LIS System (1/2)

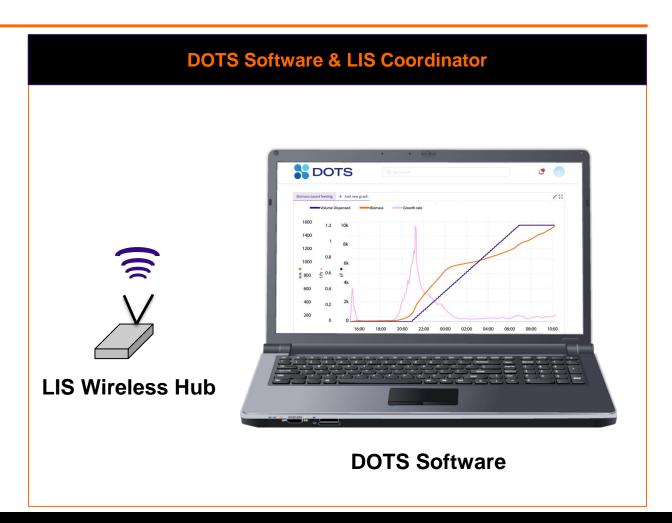
LIS Drive Octagrab and Ring LIS Cartridge LIS Flask Programmable Connects the LIS Drive miniature pump and LIS Cartridge - Controls feeding of - Guarantees tight fit liquid from the LIS Easy to handle cartridge into the Sterile single use flask consumable with the Controlled shape of a shake flask lid wirelessly with the Reservoir that can be filled **DOTS Software** with up to 25 mL of the Shake flask for desired feeding liquid optimized oxygen Only compatible with 38 supply through 2nd mm straight neck flasks neck

The DOTS Software and LIS hub enable you to set up, control and monitor LIS experiments wirelessly.

Components of the LIS System (2/2)



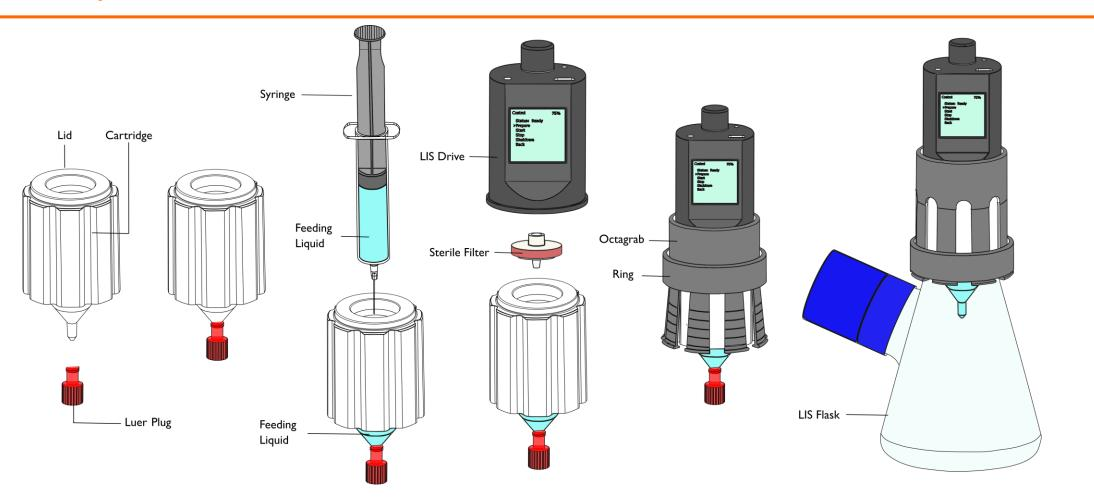
Wireless Communication





LIS is easy to assemble: Fill the cartridge with the feeding liquid, connect the LIS drive to the cartridge and start feeding.

LIS Assembly





LIS creates significant value enabling scientists to perform feeding experiments on a shake flask level.

LIS Key Facts



Key Facts

Wireless control and monitoring

Control and monitor your feeding experiments wirelessly with the DOTS Software

Compatible with various substances

Sugars (e.g., 40% glucose), alcohols (e.g., 50% methanol), glycerol, acids, bases,...

Create any feeding profile you want

Single or multi shot, delay, exponential or continuous feeding

Easy to install and use

Fill the sterile cartridge, program the LIS drive and start feeding your culture

Flexible feeding rates

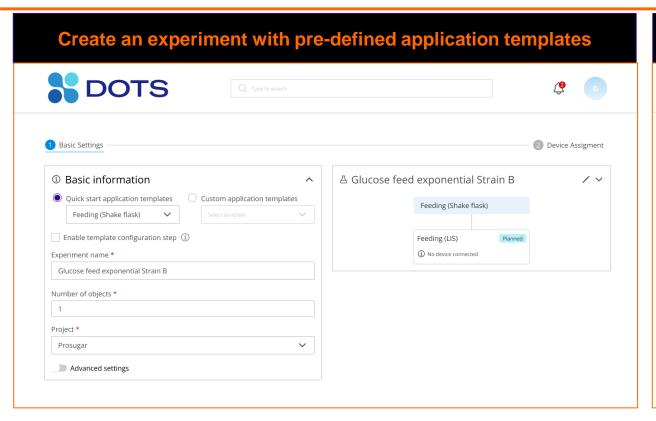
From 100 µl droplets to 1 mL/min feeding rate

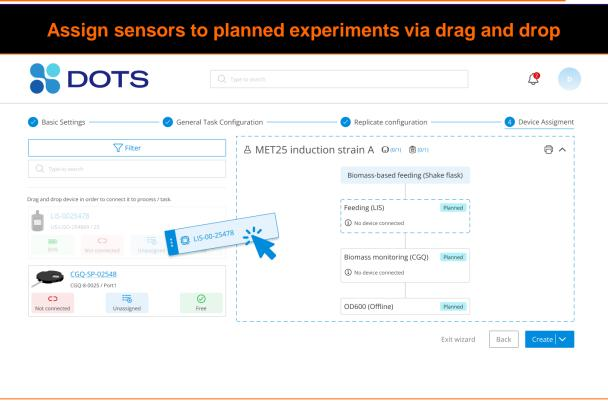
For a broad range of applications

Fed-batch, gene induction, pH regulation, automated inoculation, toxicity assay,...

The DOTS Software enables easy sensor handling and experiment set up.

Exemplary Screenshots

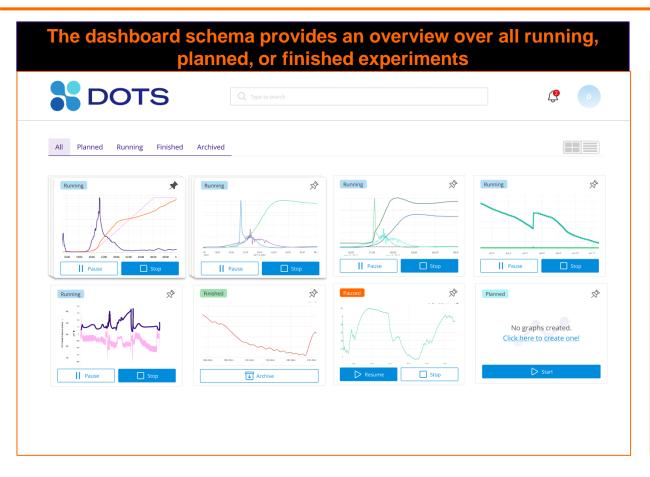


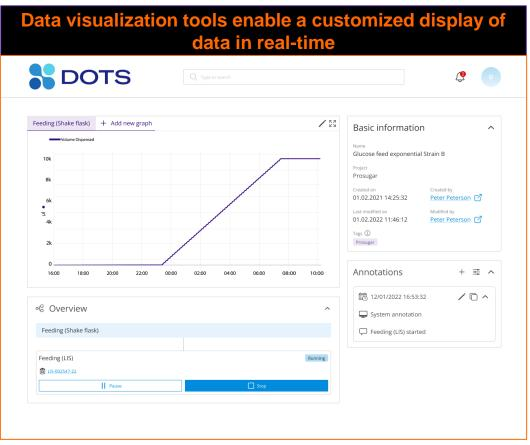




The DOTS Software provides a comprehensive overview of your experiments and visualizes your data in real-time.

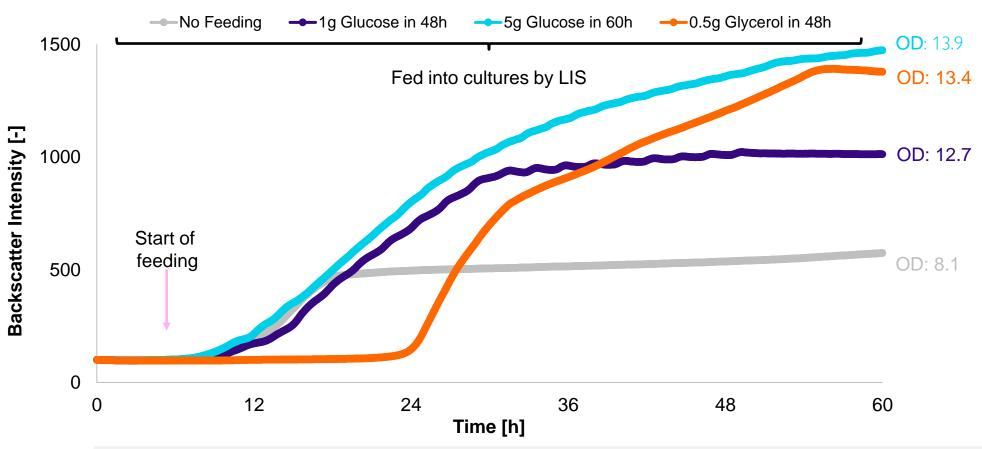
DOTS Software Modules for Data Visualization





LIS can be used to create fed-batch conditions for microbial shake flask cultures and increase biomass and product titers.

Example Use Case (1/2): Fed-Batch

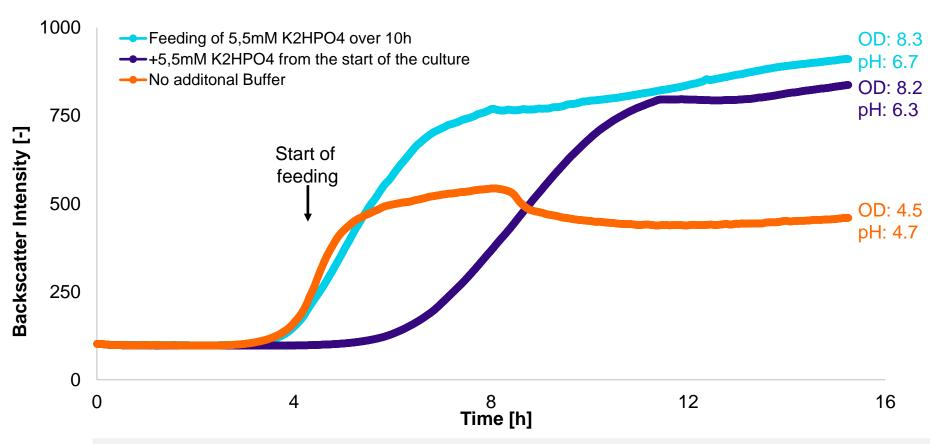


Saccharomyces cerevisiae, 25 mL YPD Medium, 250 mL Shake Flasks, 30 °C, 250 rpm; growth curves monitored with the CGQ



LIS can be used to control pH drifts of *Escherichia coli* shake flask cultures by automatically feeding buffer to the culture.

Example Use Case (2/2): pH Regulation

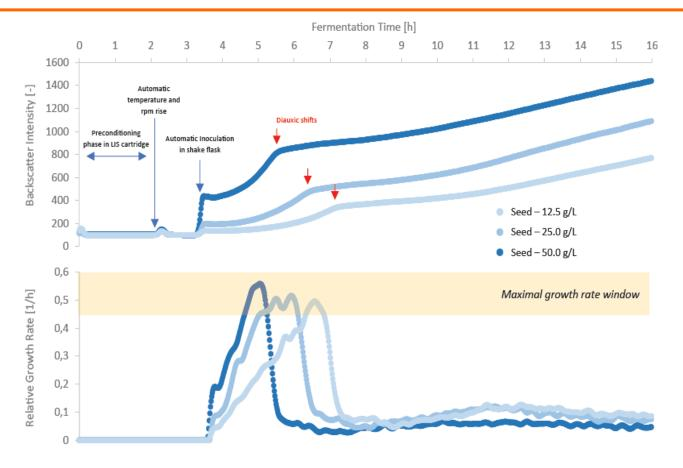


Escherichia coli, 25 mL LB Medium + 2% Glucose, 250 mL Shake Flask, 37°C, 250 rpm growth curves monitored with the CGQ



LIS and CGQ (biomass monitoring) allow for automated seed inoculation for the perfect bioreactor pre-culture in shake flasks.

CGQ and **LIS** for **Seed Train Applications**



Key Facts

- CGQ (biomass monitoring) and LIS (feeding) work together to prepare the perfect culture in the shortest time
- No interaction required
- No risk of contamination, no interruption of the process, better results

(Data from Eppendorf Application Note)

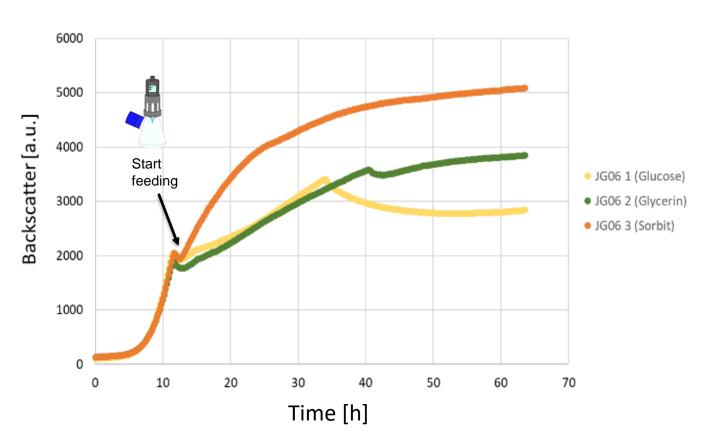


S. cerevisiae grown on YPD + 20 g/L Glc. Shaking speed: 100 - 210 rpm, 50 mm throw, temperature 10-30°C. Feeding: Yeast with 12.5 g/L - 50 g/L Glc



LIS and CGQ (biomass monitoring) enable bioreactor-like automated experiments in shake flasks.

Biomass-Based Automated Fed-Batch Feeding



H. polymorpha grown on mineral medium, 180 rpm, 30°C. Feeding rate: 2.5 g/L*h

Key Facts

- LIS started feeding when the CGQ (biomass monitoring) detected the end of the batch phase
- Different sugars fed
- No risk of contamination, no interruption of the process, perfect time to feed without the need to be in the lab


(Preliminary data from Application Note)



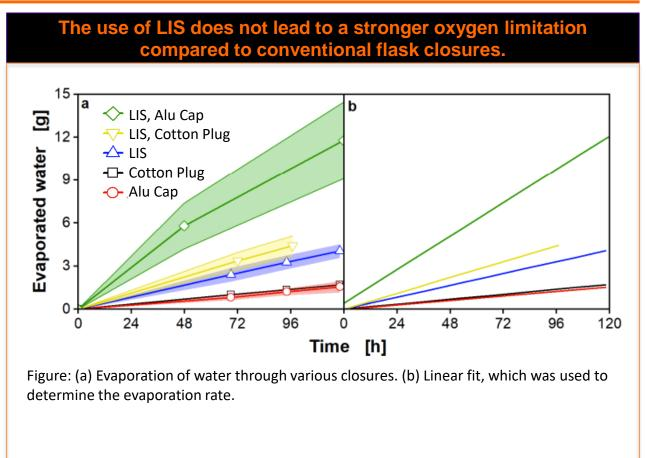


A technical review measured evaporation rates through different flask closure types to determine oxygen availability in LIS flasks.

Comparison of Mass Transfer Rates Through Different Flask Closures



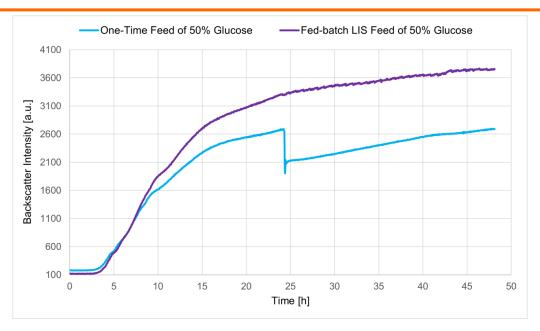
250 mL flasks, 25 mL H_2O , 250 rpm, 37°C, 50 mm Shaking Diameter, 70% Humidity



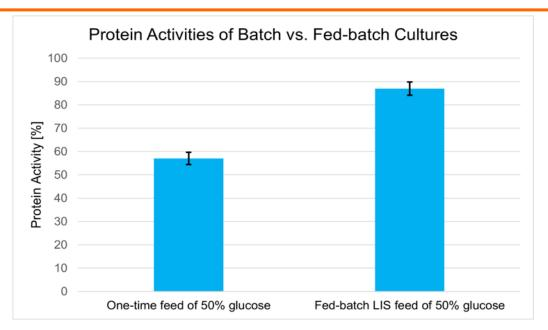


Customer Success Story - Clariant

Clariant Uses the Liquid Injection System (LIS) to Improve Strain Development Experiments in Shake Flasks



Using the **LIS** on shake flasks enabled **fed-batch cultivations** in small scales, resulting in **improved strain development experiments** in shake flasks.



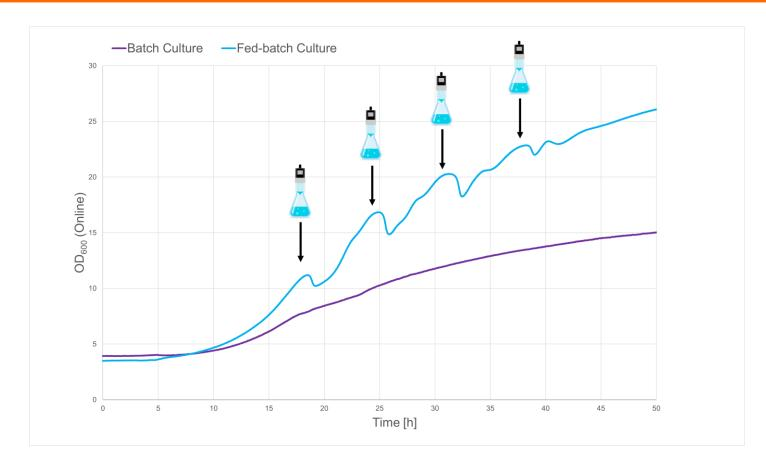
When compared with the culture with a one-time feed, the fed-batch feeding of glucose to the medium via LIS resulted in a nearly 30% increase in final protein yield.





Customer Success Story - CentraleSupélec

CentraleSupélec Uses LIS To Compare Fed-batch Processes With Conventional Batch Cultures, Modeling Bioreactor-like Runs In Shake Flasks



The Liquid Injection System (LIS), enables fed-batch process conditions in shake flasks. The controlled addition of substrate reduces the concentration of growth inhibitors in the medium, resulting in nearly 2x more *Saccharomyces cerevisiae* growth on potato waste.







Let's Connect!

insights@scientificbio.com www.scientificbio.com

@scientific bioprocessing (sbi)



@scientific bioprocessing



@scientific_bio



